

Digital Press Conference

Update: COVID-19 and Vaccination Roll-out

Dr K Cloete

7 October 2021



Overview

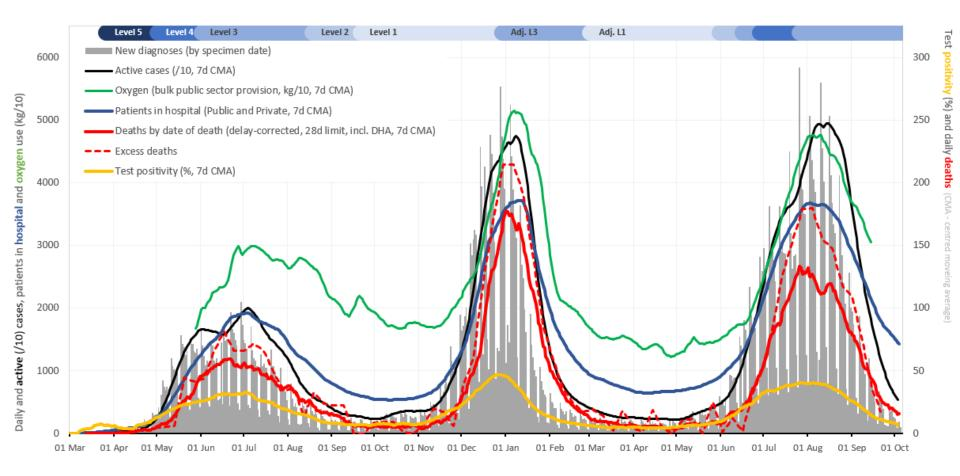
- 1. Surveillance & Response Update
- 2. The triggered response and current status of the health platform
- 3. Understanding COVID deaths and the impact of vaccines
- 4. Vaccine Implementation update
- 5. Conclusions



Surveillance & Response Update



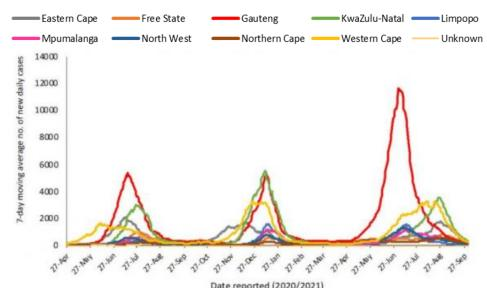
Integrated testing, case, hospitalisation and mortality trends



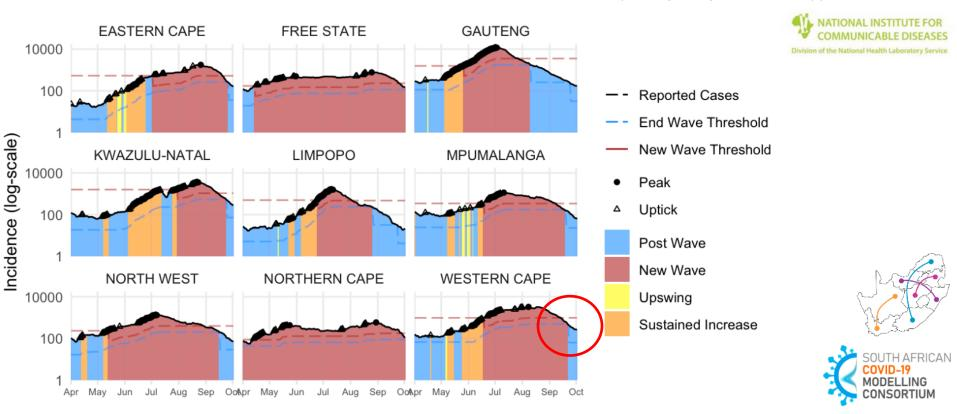


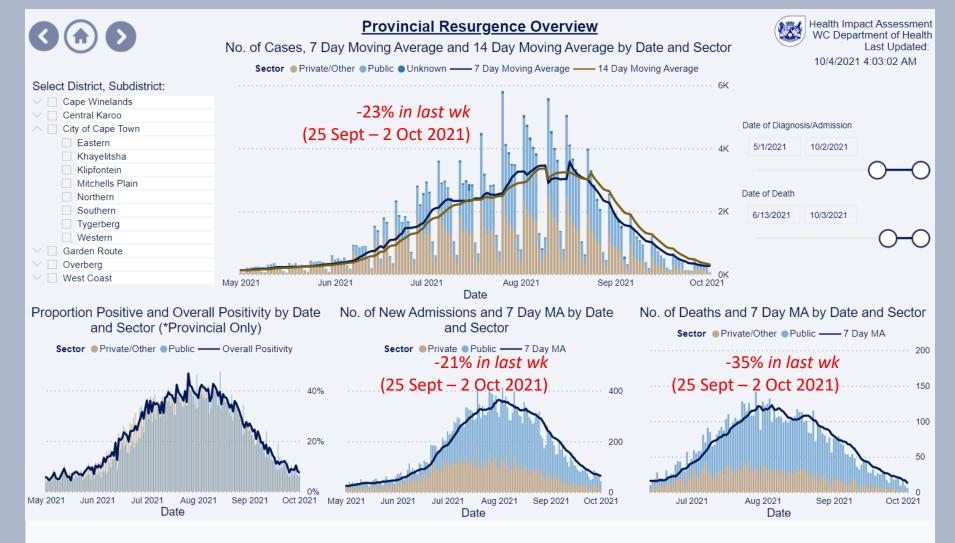
National trends

- South Africa as a whole and all provinces except Free State and Northern Cape have reached the end of wave threshold.
- All provinces on downward trend.



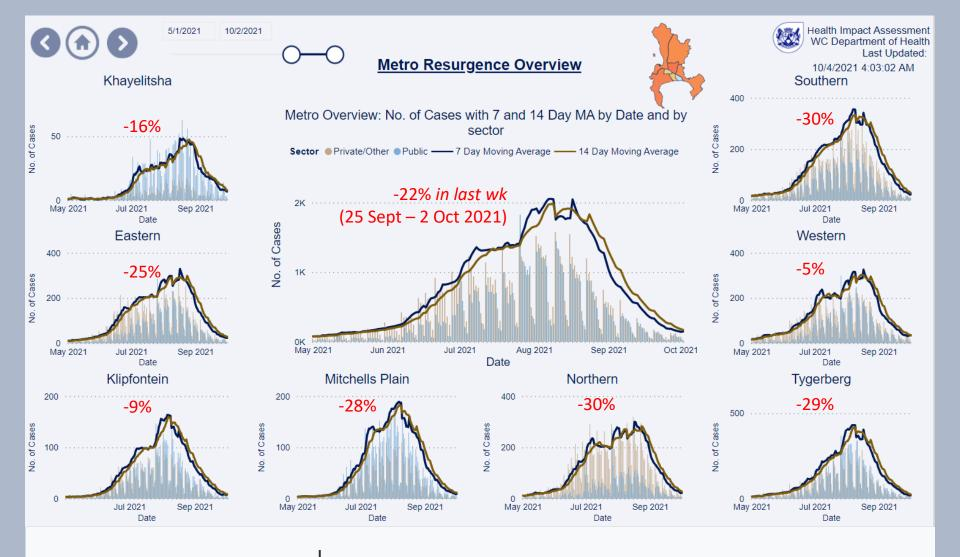
7-day moving average of new cases by province





Provincial Overview

- Incident cases continue to decrease, and we are now seeing on average
 315 new diagnoses each day.
- The **proportion positive** has also decreased to **8%**.
- Admissions and deaths continue on a downward trend, with an average of **64 new admissions** and around **17 deaths each day.**



Metro Overview

- Overall, there is a 22% week on week decrease in cases in the Metro.
- All subdistricts continue to see decreases in case numbers.



Rural Resurgence Overview





10/4/2021 4:03:02 AM





No. of Cases









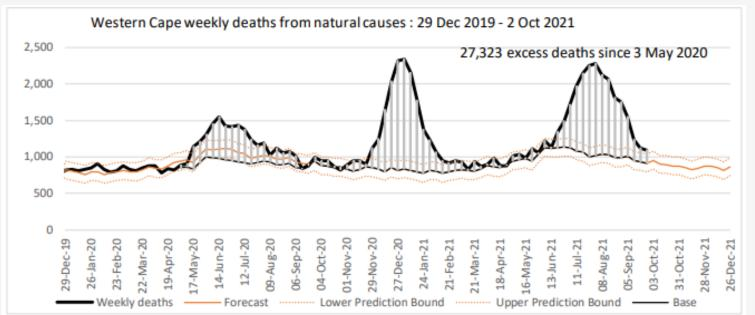


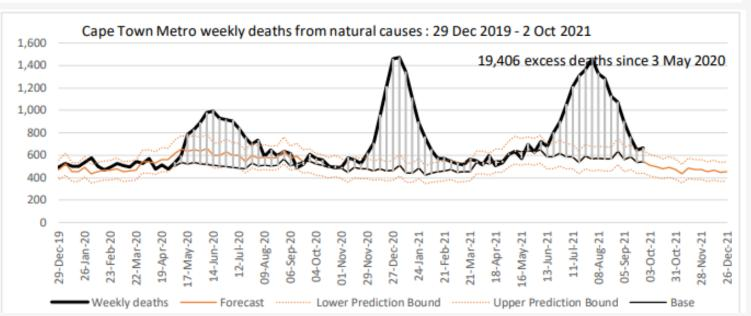
No. of Cases by Rural Subdistrict

	District	Subdistrict	No. of Cases ▼
	Garden Route	George	12,115
	Cape Winelands	Drakenstein	11,665
	Garden Route	Mossel Bay	8,032
	West Coast	Swartland	5,621
	Cape Winelands	Stellenbosch	5,340
	West Coast	Saldanha Bay	4,489
	Overberg	Overstrand	4,434
	Garden Route	Oudtshoorn	4,061
	Cape Winelands	Breede Valley	4,047
	Overberg	Theewaterskloof	3,972
	Cape Winelands	Langeberg	3,501
	Garden Route	Knysna	3,262
	West Coast	Matzikama	3,200
1	Garden Route	Hessequa	2,971
	West Coast	Bergrivier	2,950
	Cape Winelands	Witzenberg	2,704
	West Coast	Cederberg	2,205
	Central Karoo	Beaufort West	2,032
	Overberg	Swellendam	1,882
	Overberg	Cape Agulhas	1,595
	Garden Route	Bitou	1,589
	Garden Route	Kannaland	871
	Central Karoo	Prince Albert	469
	Central Karoo	Laingsburg	311
	Total		93,318

Rural Overview

• There is a similar decrease in case numbers across the rural districts.



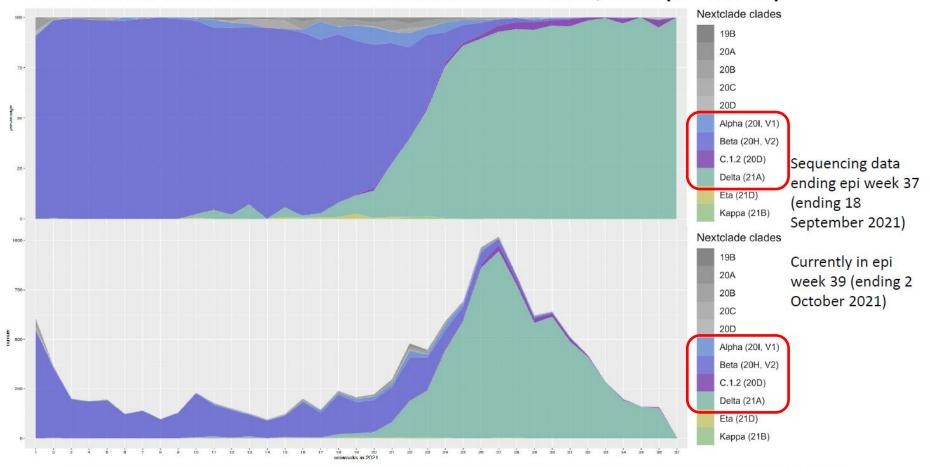


Excess deaths are at the upper prediction bound and following expected patterns for this time of year in both the Cape Metro and across the province.



Update on genomic surveillance in South Africa

Distribution and number of clades in South Africa, 2021 (N= 12 985)



Delta came to dominate by end June at >65% , in July at >85% and in August and September at >90% C.1.2 present at <4% frequency since March



Delta overwhelmingly dominant variant with very little Beta or C.1.2 detected.

The triggered response and current status of the health platform



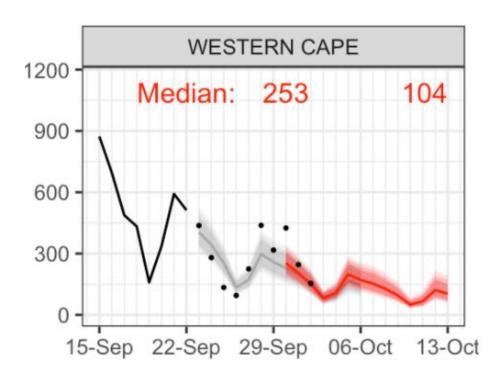
Western Cape 3rd wave – triggered response

Principle: Transparent pre-defined triggers for whole of society response to reduce transmission and prepare health services.

Indicator	Exam	ple of Resurgence Metric
First warning:	•	Large ↑ daily cases (increase for ≥ 1 week of ≥ 20%) (-25.4%)
↑ health service	_	Overall test positivity >7% for ≥1 week (8.6%)
demand in 14-21d		>15% of hospitals have >10% of beds occupied by COVID-19 patients (21%)
	O_2	>50% \uparrow in pre-COVID-19 hospital O ₂ use (currently at 21T/day or >50%)
Second warning:	C .	Overall test positivity 10-15% for ≥1 week (8.6%)
↑ health service		>15% week-on-week increase in 7dma of current admissions (15.2%)
demand in 7-14d		>40% of hospitals have >10% of beds occupied by COVID-19 patients (21%)
	O ₂	>75% \uparrow in pre-COVID-19 hospital O ₂ use (currently at 21T/day or 79.5%)
Third warning:		>20% week-on-week increase in 7dma of current admissions (10 to - 15.2%)
↑ health service		>50% of hospitals have >20% of beds occupied by COVID-19 patients (30%)
demand in 2-7d		>50% of high care, intensive care & HFNO ₂ COVID-19 beds occupied (37%)
	O ₂	>100% ↑ in pre-COVID-19 hospital O ₂ use (currently at 21T/day or <100%)
Health service	-W-	>2800 current COVID-19 inpatients (currently at 1670 admissions)
capacity		Note: This is across both public and private sector.
threatened	O ₂	>80% of high care, intensive care & HFNO ₂ COVID-19 beds occupied (37%)
		>200% 个 in pre-COVID-19 hospital O ₂ use (currently at 21 T/daily ~ 79.5%)

Short term predictions from SACMC – new cases

Actual cases continue to fit relatively well with predicted numbers for the past week with further declines in case numbers expected.



Black line:

previous cases

Grey line:

forecast for this week

Dots:

actual cases

Red line:

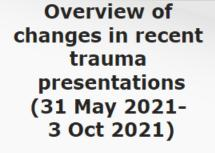
Prediction for next week

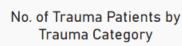


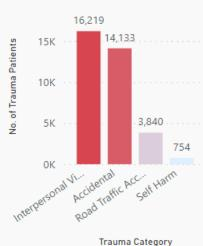


- 1. Currently 1 670 COVID patients in our acute hospitals (873 in public hospitals & 797 in private hospitals). This excludes PUIs and cases in specialised hospital settings.
- 2. The Metro hospitals have an average BOR of 92%; George drainage area hospitals at 66%; Paarl drainage area hospitals at 68% & Worcester drainage area hospitals at 71%. Critical care BOR for designated COVID beds for the province at 30%.
- 3. COVID & PUI cases currently make up 8% of all available acute general hospital capacity in both Metro and Rural Regional Hospital drainage areas.
- COVID inter-mediate care the Brackengate Hospital of Hope currently has 63 patients (18.75 % BOR), Mitchell Plain Hospital of Hope has now closed. Sonstraal currently has 9 clients (13.2 % BOR); Freesia & Ward 99 have 0 patients.
- 5. The Metro mass fatality centre has capacity has now closed.









Adjusted Level 4

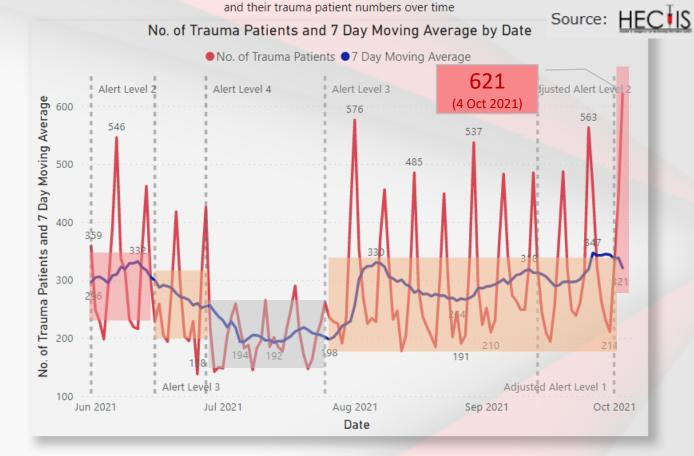
Adjusted Level 3

July 2021

26 July - 12

September

2021



This report shows a sample of 17 hospital emergency centres

Date Period	Lockdown Level	Alcohol Regulation	Curfew
31 May -15			
June 2021	Alert Level 2	No restrictions	23:00-04:00
		Offsite sale	
16 June -27		restriction Mon-	
June 2021	Adjusted Level 3	Thurs 10-00-18:00	22:00-04:00
28 June – 25		Complete	

prohibition of sale

restriction Mon-

Thurs 10-00-18:00

Offsite sale

21:00-04:00

22:00-04:00

ı	Date Period	Lockdown Level	Alcohol Regulation	Curfew
-	13 Sept –		Offsite sale	
3	30 Sept		restriction Mon-	
2	2021	Adjusted Level 2	Friday 10-00-18:00	23:00-04:00
,	>1 Oct 2021	Adjusted Level 1	No restrictions	00:00-04:00

The recent shift to Level 1 with lifting of all alcohol restrictions has resulted in the highest single day of trauma cases of the entire year.

Caring for our People – exiting 3rd Wave

Workforce Planning:

- Currently, appointed 839 staff additional for COVID
- Appointed 1449 HCW and support staff which includes 594 interns for the Vaccination Drive
- Contract extensions until end of Dec to ensure continued staff capacity the health platform (in anticipation of the 4th wave).
- A total of 777 applicants can still be appointed, if needed

COVID: 2 new appointees

Vaccination Drive:

- 9 new appointees (HWC & Support);
- 7 interns appointed additionally

Vaccination Training:

- 6285 registered vaccinators on health platform
- **4189** trained vaccinators to date

7 new registered vaccinators

12 additionally trained vaccinators

Safeguard & protect the well-being of health care workers

Well-being and Safety:

- Increased utilisation of Onsite Counselling Clinics (Employee Wellbeing Programme)
- PPE provision and improving OHS Practices
- Staff Fatigue encouraging rest & reset (leave provisions)
- HEALING JOURNEY Phase 2 will be commencing in October
- Internal Health Comms Series and Staff Wellbeing to build resilience and hope

EHW Programme Focus Areas:

- Physical Wellbeing (Yoga & Therapeutic Dance)
- Mental Wellbeing (Resilience, Coping & Support)
- Financial Wellbeing





Cumulative Infections

12,545

DEPARTMENTAL OVERVIEW OF ONLY COVID-19 CASES AND DEATHS IN HEALTHCARE WORKERS (HCWs)



12.291

% Recovered **97.98%**



189

% Died

1.51%

Totals as at 06 Oct 2021

Active Cases

65

% Active

0.52%

Doctors



1259

Nurse

5,456

Radiographers



151

Pharmacists

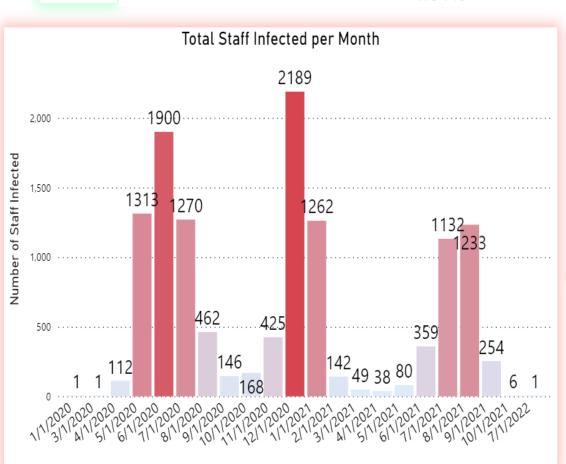


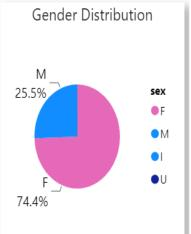
142

Other

categories

5,537





Understanding COVID deaths and the impact of vaccines





50+ years, Cases, hospitalisations & deaths

over a period of 12 weeks during the 3rd Wave



30% of Cases



60% of admissions



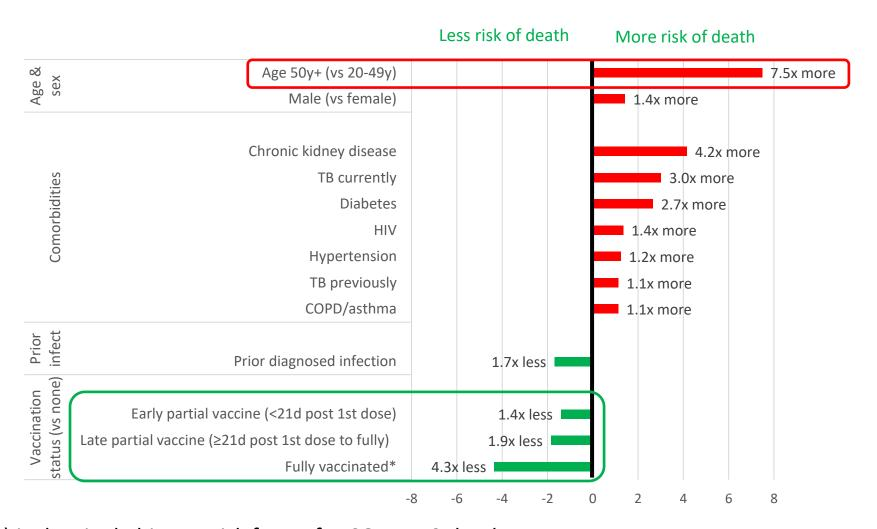
83% of Deaths



Risk factors for death in adult COVID-19 cases in wave 3

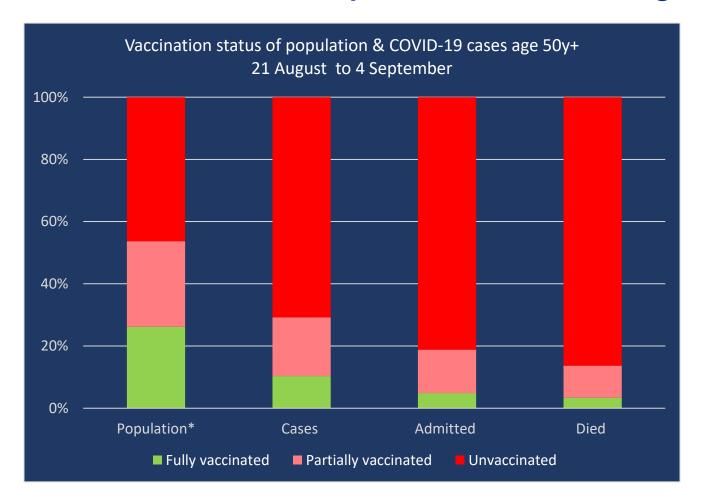
(limited to public sector cases diagnosed before Th; n=58,010)

Number of time more or less likely to die among COVID-19 cases



ounger) is the single biggest risk factor for COVID-19 death. with breakthrough infections, vaccination is strongly protective against death.

Vaccine effectiveness of full & partial vaccination: age 50y+

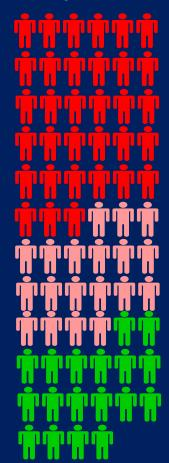


- Data continues to show strong protection of full vaccination against severe disease and death.
- Partial vaccination is also protective but less so than full vaccination.
- No evidence of increased risk of COVID-19 infection, severe disease or death in the few weeks immediately following vaccination.



Vaccination status of age 50y+ in the Western Cape

Population




1,4 million people

46%[‡] unvaccinated

28% partially vaccinated

26% fully vaccinated

COVID-19 cases



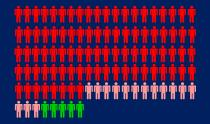
8575 COVID-19 cases

71% unvaccinated

19% partially vaccinated

10% fully vaccinated

COVID-19 admissions



2169 COVID-19 admissions

81% unvaccinated

14% partially vaccinated

5% fully vaccinated

COVID-19 deaths



798 COVID-19 deaths

86.3% unvaccinated

10.3% partially vaccinated

3.4% fully vaccinated

= 20,000 unvaccinated* in population

= 20,000 partially vaccinated* in population

= 20,000 fully vaccinated* in population

= 20 unvaccinated* cases/admissions/deaths

= 20 partially vaccinated* cases/admissions/deaths

= 20 fully vaccinated* cases/admissions/deaths

Data for cases diagnosed in week of 14-20 August 2021


*Fully vaccinated: ≥14d post 2nd Pfizer or ≥28d post J&J; Partially vaccinated: <14 d post 2nd Pfizer or 0-27d post J&J.

*Population vaccine coverage determined from demographic estimates & EVDS as at 14 Aug 2021 to compare with coverage in COVID-19 cases, admissions and deaths for 21 Aug-4 Sep 2021.


Currently (6 Oct 2021), 52.8% of those 50y+ in the Western Cape are fully vaccinated. COVID-19 cases, admissions & deaths determined from integrated provincial health clinical information systems.

As vaccine coverage increases, absolute numbers of COVID-19 cases, admissions & deaths will drop, but we except proportion vaccinated to increase due to higher vaccine coverage.

Vaccines prevent deaths & admissions among COVID-19 cases




For every 100 deaths among COVID-19 cases,




For every 100 admissions among COVID-19 cases,

Vaccines prevent deaths & admissions among COVID-19 cases



For every 100 deaths among COVID-19 cases, **70 could have been prevented** by being fully vaccinated.



For every 100 admissions among COVID-19 cases, 64 could have been prevented by being fully vaccinated.

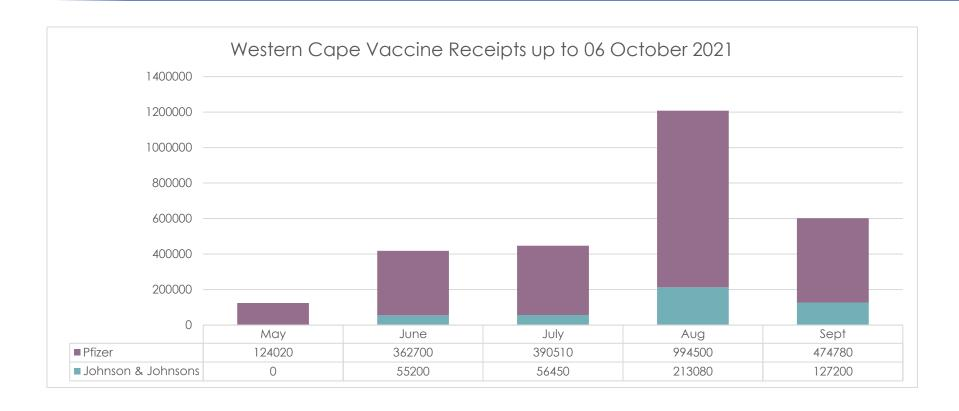


Note that these are numbers prevented among COVID-19 cases (i.e. breakthrough infections). Total admissions and deaths prevented in the population due to vaccination would be even greater.

Vaccine Implementation update



Updated W Cape Public Sector Vaccine Supply Pipeline



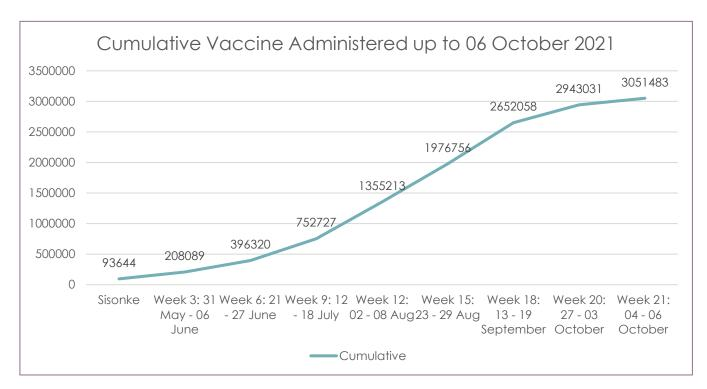
Up to 06 October 2021, the public sector has received 2 798 440 vaccine doses:

➤ 2346510 Pfizer doses

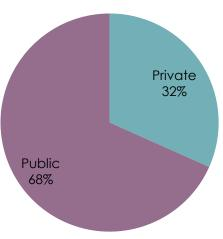
> 451 930 J&J doses



Vaccines Administered







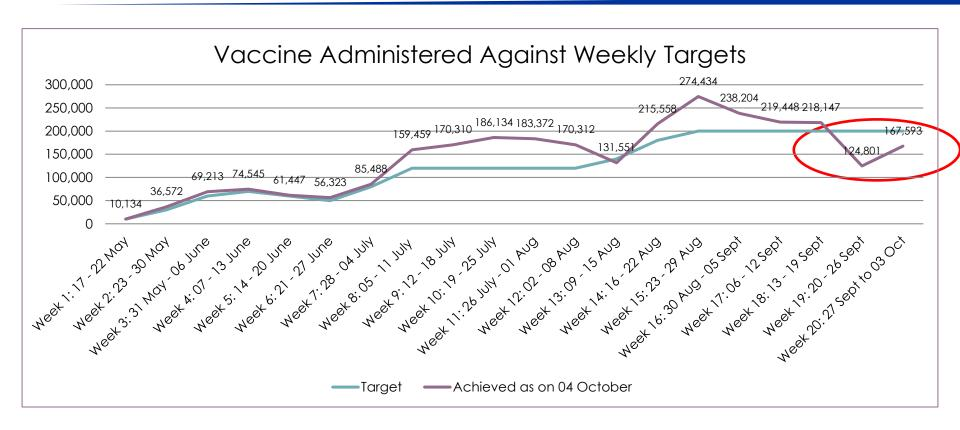
Cumulative Vaccines Administered on EVDS on 06 October 2021 = 3 051 483

Source: NDoH Dashboard (Microsoft Power BI) accessed on 06 October 2021 @ 19:40



[Disclaimer: Data displayed in these graphs and tables only contains records captured on EVDS. Totals will be adjusted as back-capturing and data validation is done.]

Vaccines Administered per week vs Weekly Targets



There has been a slight increase in uptake during the most recent week. Ongoing efforts must be made to ensure that the province is able to achieve its weekly target of 200 000.



Strategic Focus: Adjusting the vaccination model



Achieving Equity

Increase access to registration and vaccination sites, especially for the uninsured and hard-to-reach

Targeted community-level interventions



Demand Creation

Retain focus on >50 years as the most vulnerable population group

Neutralise misinformation & strengthen pro-vaccine trusted voices

Target Business, Government & Communities with specific daily targets





Targeted and Nuanced Approach

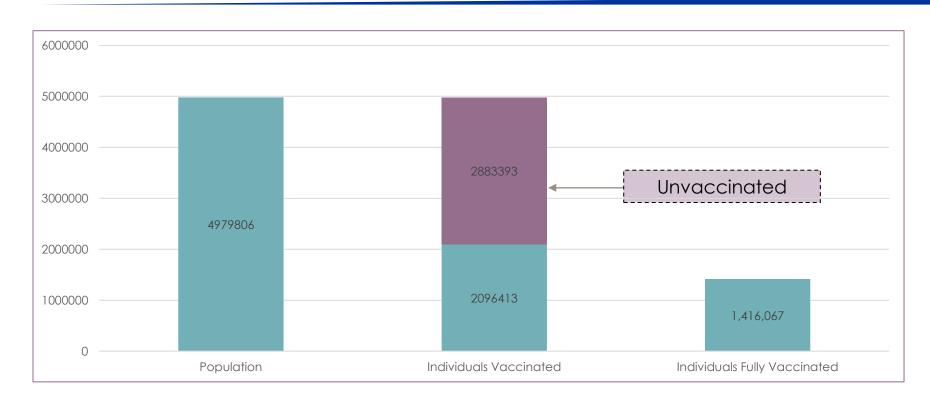
Focus on geographic areas with low vaccine uptake

Maximise reach and efficiencies through **increased outreach** services and **pop-up** sites

Rationalise and retain fixed vaccination sites with high throughput and **where appropriately placed**



Current status and the road ahead



As on 06 October 2021:

Total number of individuals vaccinated (at least one dose) = 2096 413 = 42,12% of >18s (EVDS National Dashboard on 06 October 2021)

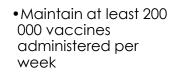
Total number of individuals fully vaccinated = 1 416 067 = 28,45% of >18s (EVDS National Dashboard on 06 October 2021)

Number of unvaccinated persons aged 18 years and older = 2883393



Provincial Targets up to December 2021

Age in years	Total Population	Proportion <u>Fully Vaccinated</u> (Received either 1 dose J&J or 2-dose Pfizer) as on 05 October 2021	Proportion Partially Vaccinated (One dose of two-dose regimen received) as on 05 October 2021	Proportion <u>Unvaccinated</u> as on 05 October 2021
60 Years +	719 702	60%	7%	33%
50 – 59 Years	682 550	45%	11%	44%
50 Years +	1 402 252	52%	9 %	39%
30 – 49 Years	2 188 092	24%	16%	60%
18 – 29 Years	1 375 998	9%	17%	74%
18 - 49	3 577 554	18%	16%	66%



Weekly Target

Provincial Target for December 2021*

•50+ Years: **70% fully** vaccinated

• 18 - 49 Years: **70%** at least one dose

- Administer 365 981 vaccines to persons 50+ Years
- Administer **1 278 452** vaccines to 18 49 Years

Number of Vaccines to be administered

If we increase target to 85% of 50+ Years: An Additional 210 338 individuals in this age category will have to be vaccinated by December 2021.

- NDoH Targets for all Provinces
- Definition of Vaccinated Individual: One dose J&J (single-dose regiment) or Pfizer (two-dose regiment) 1st dose administered
- Definition of Fully Vaccinated Individual: One dose J&J (single-dose regiment) or Pfizer (two-dose regiment) 1st and 2nd dose administered

EVDS Registrations: +18 years as at 6 October 2021

Western Cape: 44.48% (2 209 058)

30.1% (18yrs to 34yrs) **46.8%** (35yrs to 49yrs) **55.2%** (50yrs to 59yrs) and **70.5%** (60yrs+)

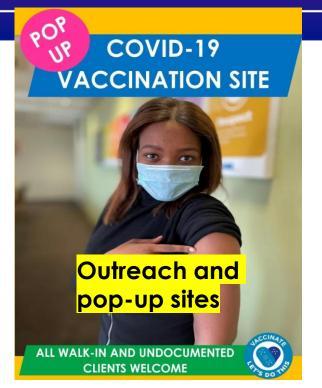


Communications



Quick and easy access to vaccination

Mass sites Walk-ins welcome and assisted registration provided Quick. Easy. Free.









Important message for summer (Safety)

SAVE YOUR SUMMER

If you want to be fully vaccinated by the festive season, you have until 20 October to get your first dose.





It's not too late to vaccinate.



SAVE YOUR SUMMER

If you want to be fully vaccinated by the festive season, you have until 20 October to get your first dose.



It takes approximately **two weeks** from full vaccination (after your 2nd jab) for you to develop maximum immune protection. If you get your first vaccination before **20 October** and your second by **1 December**, you'll have the best protection against COVID-19 during the festive season.









Demand: Vooma Weekend Provincial event







Watergate Centre, Mitchells Plain
The goal of this Vaccination Campaign is to achieve 70% coverage of adults by the end of December 2021.



















Vooma Weekend 1 – 3 October (all districts)



Concluding remarks

- We have now exited the 3rd wave with signs of continuous decline, but urge everyone to adhere strictly to protective behaviours, to contain spread over the coming weeks and months, in expectation of a 4th wave.
- 2. We have tailored a triggered health and societal response and will refine these tools to trigger appropriate responses to detect and avert an early onset of a 4th wave. Our biggest weapon against a big 4th wave is vaccination (especially for >50yr olds).
- 3. We a bespoke vaccination capacity to administer 40-50 000 vaccines/ day, but now require a massive whole of society effort to generate demand.
- 4. We need to scale our mobilisation and assist everyone >18 years to be registered on the EVDS, and to be vaccinated, in a targeted and intentional approach, to restore our economy, and normalise societal functioning.



Thank you

